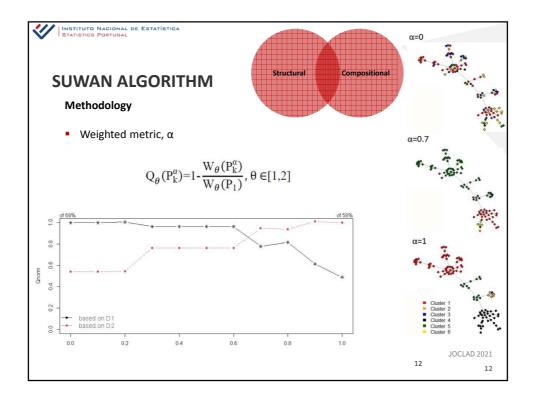
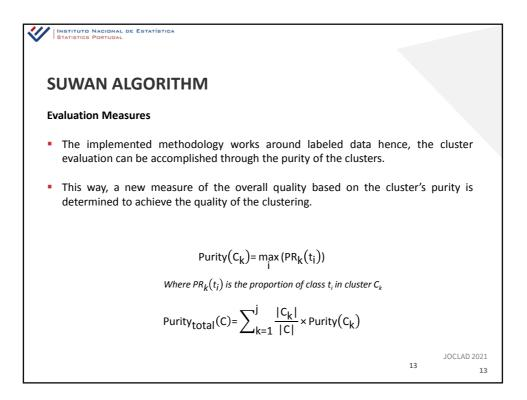
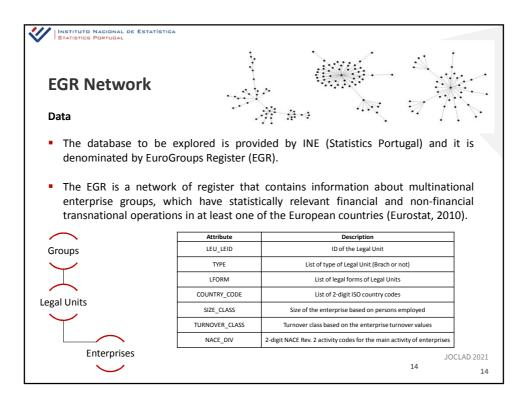


STATISTICS PO	CIONAL DE ESTATÍSTICA RTUGAL		
SUWAR		N	
Methodolo	рgy		
random Clusters	ly chose [ <i>t+1</i> ; 2t ] formation	o the closest repre	→ Set of initial representatives sentative trough a <u>weighted metric</u> esentative clusters
Iteration	Representatives	Q(x)	$Q(x)$ =Impurity(x)+ $\beta$ ×Penalty(k)
0	A, B, C, D, E	0.098	
1	A, B, C, D, E, <b>F</b>	0.054	
2	A, B, C, D, E, F, <b>G</b>	0.043	Impurity(X) = $\frac{\# \text{ of Minority Examples}}{n}$
3	A, B, C, D, E, F, G, H	0.038	n
4	A, B, C, D, E, F, G, H, I	0.033	(k-t
5	B, C, D, E, F, G, H, I	0.031	$Penalty(k) = \begin{cases} \sqrt{\frac{k-t}{n}}, k \ge t \\ 0, k \ge t \end{cases}$
6	C, D, E, F, G, H, I	0.030	(°0, k <t< td=""></t<>
7	C, E, F, G, H, I	0.027	➡
			JOCLAD 2021 11 11

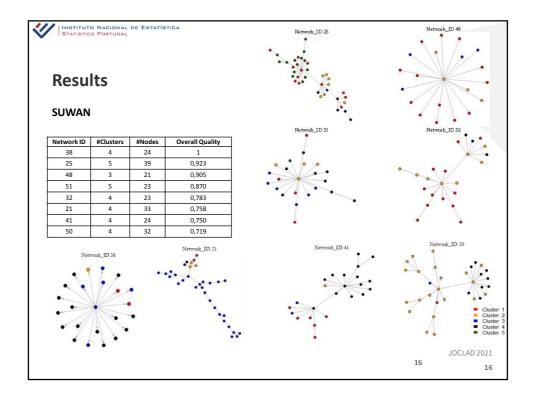


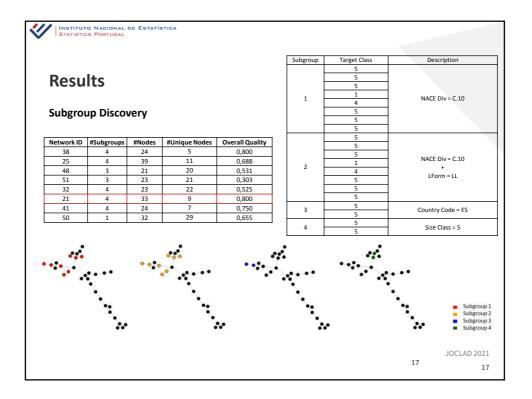


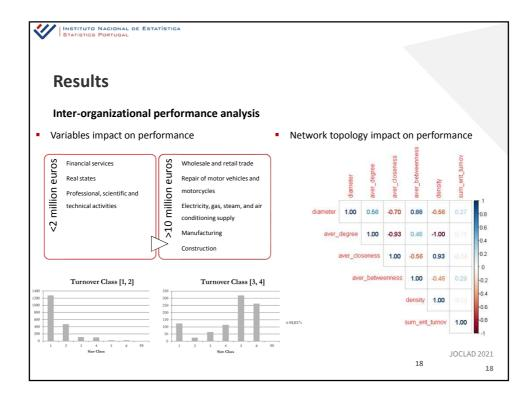



7

INSTITUTO NACIONAL DE ESTATÍSTICA STATISTICS PORTUGAL								
IMPLEN	IENTATIO	N						
SUWAN VS	Subgroup Disco	overy (SD)						
<ul> <li>A Multina</li> </ul>	ational Enterpr	ise Groups represents a net	work					
<ul> <li>Analysis performed on 67 networks with the following characteristics         <ul> <li>Group Head based in Portugal</li> <li>&gt; 20 connections</li> <li># 3 848 Legal Units</li> </ul> </li> </ul>								
	Algorithm	Average #Clusters/Subgroups	Average Overall Quality					
	SUWAN	3,299	0,532					
	SD	3,761	0,726					
			15	JOCLAD 2021 <b>15</b>				










Al-Harbi, S. H v Andrienko, N. C vol. 28, n Atzmueller, M s Atzmueller M	<ul> <li>GRAPHY</li> <li>, &amp; Rayward-Smith, V. J. (2006). Adapting k-means for supervised clustering. Applied Intelligence, ol. 24, nº3, pp. 219-226. doi:10.1007/s10489-006-8513-8.</li> <li>, Andrienko, G., Savinov, A., Voss, H. &amp; Wettschereck, D. (2001). Exploratory Analysis of Spatial lata Using Interactive Maps and Data Mining. Cartography and Geographic Information Science, pº3, pp. 151-166.</li> <li>1, Doerfel, S. &amp; Mitzlaff, F. (2016). Description-oriented community detection using exhaustive ubgroup discovery. Information Sciences, vol. 329, pp. 965-984.</li> <li>( 2018). Compositional Subgroup Discovery on Attributed Social Interaction Networks. In:</li> </ul>
v Andrienko, N. C vol. 28, n Atzmueller, M s Atzmueller M	ol. 24, nº3, pp. 219-226. doi:10.1007/s10489-006-8513-8. , Andrienko, G., Savinov, A., Voss, H. & Wettschereck, D. (2001). Exploratory Analysis of Spatial Data Using Interactive Maps and Data Mining. <i>Cartography and Geographic Information Science</i> , P3, pp. 151-166. 1., Doerfel, S. & Mitzlaff, F. (2016). Description-oriented community detection using exhaustive ubgroup discovery. <i>Information Sciences</i> , vol. 329, pp. 965-984.
vol. 28, n Atzmueller, M Atzmueller M	bata Using Interactive Maps and Data Mining. <i>Cartography and Geographic Information Science</i> , №3, pp. 151-166. 1., Doerfel, S. & Mitzlaff, F. (2016). Description-oriented community detection using exhaustive ubgroup discovery. <i>Information Sciences</i> , vol. 329, pp. 965-984.
Atzmueller N	ubgroup discovery. Information Sciences, vol. 329, pp. 965-984.
	1. (2018). Compositional Subgroup Discovery on Attributed Social Interaction Networks. In:
	oldatova L., Vanschoren J., Papadopoulos G., Ceci M. (eds) Discovery Science. DS 2018. Lecture computer Science, vol. 11198. Springer, Cham. doi:10.1007/978-3-030-01771-2_17.
, ,	Cruz, J.D., Magnani, M. & Micenkova, B. (2015). Clustering attributed graphs: models, measures nd methods. <i>Network Science</i> , vol. 9.
,	J., González, P., Del Jesus, M. J., Romero, C. & Ventura, S. (2010). Evolutionary algorithms for ubgroup discovery applied to e-learning data. In: <i>IEEE EDUCON Conference</i> .
	g, B., Lijffijt, J. & De Bie, T. (2020). Explainable Subgraphs with Surprising Densities: A Subgroup Discovery Approach. In: Proceedings of the 2020 SIAM International Conference on Data Mining
Ebers, M. (199	99). The formation of inter-organizational networks. Oxford University Press.
- II	Reidat, N., & Zhao, Z. (2004). Supervised clustering - algorithms and benefits. In: 16th IEEE         International       Conference on Tools with Artificial Intelligence, 2004, pp. 774-776. doi:         Output       Conference on Tools with Artificial Intelligence, 2004, pp. 774-776. doi:
1	0.1109/ICTAI.2004.111. JOCLAD



BIBLI	OGRAPHY		
Lucas, T.,	Gomes, J., Vimieiro, R., Prudêncio, R. & Ludermir, T. (2019). A Multivariate Method f Using Subgroup Discovery. In: 2019 8th Brazilian Conference on Intelligent System:		
Meeng, N	<ol> <li>&amp; Knobbe, A. (2020). For real: a thorough look at numeric attributes in subgrou Mining and Knowledge Discovery, pp. 1-55.</li> </ol>	ıp disco	very. Data
Mueller, I Robardet	M., Rosales, R., Steck, H., Krishnan, S., Rao, B. & Kramer, S. (2009). Subgroup selection: a novel approach and its application to breast cancer diagnosis. <i>C., Siebes A., Boulicaut JF. (eds) Advances in Intelligent Data Analysis VIII</i>	In: Add	ms N.M.,
Tabassum	, S., & Pereira, F. S., & Fernandes, S., & Gama, J. (2018). Social network analysis: An Data Mining and Knowledge Discovery, vol. 8, nº 5, e1256. doi:10.1002/widm.125		ew. WIREs
Vieira, A.	R., Campos, P., & Brito, P. (2020). New contributions for the comparison of com algorithms in attributed networks. <i>Journal of Complex Networks</i> , vol. 8, doi:10.1093/comnet/cnaa044.		
Wrobel S.	(1997). An algorithm for multi-relational discovery of subgroups. In: Komorowski Principles of Data Mining and Knowledge Discovery. PKDD 1997. Lecture Notes in (Lecture Notes in Artificial Intelligence), vol. 1263. Springer, Berlin, Heidelberg. d 9 108.	Comput	er Science
	8 Eick, C. F. (2004). K-mendoid-style Clustering Algorithms for Supervised Summa Proceedings of the International Conference on Artificial Intelligence, 2004.	ry Gene	ration. In:
			JOCLAD 20
		23	